# BARON GLOBAL ADVANTAGE EQUITY—EUR

30 June 2024

E/EUR Shares (LU2041852554)



#### Portfolio Manager

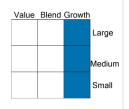
Alex Umansky joined Baron Capital in 2011 as the portfolio manager of Baron Fifth Avenue Growth Fund. He was named portfolio manager of Baron Global Advantage Fund in 2012 and Baron Durable Advantage Fund in 2017. He has 31 years of research experience.

#### **Investment Principles**

- Long-term perspective allows us to think like an owner of a business
- Independent and exhaustive research is essential to understanding the long-term fundamental growth prospects of a business
- We seek open-ended growth opportunities, exceptional leadership, and durable competitive advantages
- Purchase price and risk management are integral to our investment process

### Investment Strategy

The Fund holds growth companies of all sizes located throughout the world. Diversified.



3.9

3.8

Portfolio Facts and Characteristics					
Inception Date	10 January 2020				
Net Assets	€40.33 million				
Active Share	92.9%				
Median Market Cap²	€19.81 billion				
Weighted Average Market Cap²	€477.62 billion				
E/EUR Shares					
ISIN	LU2041852554				
Management Fee	1.10%				
Price/Book Ratio	4.6				
Price/Sales Ratio	3.9				

B/EUR Share Class is also available for this Fund.

Top 10 Holdings

#### Top 10 Holdings % of Net Assets **NVIDIA** Corporation 96 8.9 Mercadolibre, Inc. Amazon.com, Inc. 7.5 Shopify Inc. 6.3 5.5 Coupang, Inc. CrowdStrike Holdings, Inc. 5.1 Cloudflare, Inc. 4.9 ASML Holding N.V. 4.1

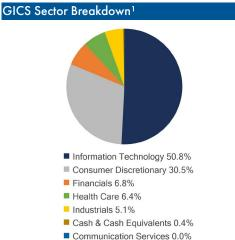
Total 59.5

#### Risks

argenx SE

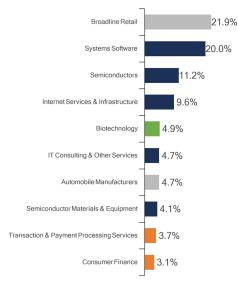
Datadog, Inc.

**Risks:** Growth stocks can react differently to issuer, political, market and economic developments than the market as a whole. Non-U.S. investments may involve additional risks to those inherent in U.S. investments, including exchange-rate fluctuations, political or economic instability, the imposition of exchange controls, expropriation, limited disclosure and illiquid markets, resulting in greater share price volatility. Securities of small- and medium-sized companies may be thinly traded and more difficult to sell.



Individual weights may not sum to 100% due to rounding.

#### Top GICS Sub-Industry Breakdown<sup>1</sup>



Colors of Sub-Industry bars correspond to sector chart above.



#### FOR FINANCAL PROFESSIONAL USE ONLY. NOT FOR USE WITH THE PUBLIC

## BARON GLOBAL ADVANTAGE EQUITY—EUR

30 June 2024

	ets	% of Net Asset			
Developed	73.3	Emerging	15.3		
United States	49.0	Korea	5.5		
Netherlands	9.7	India	5.3		
Canada	6.3	Poland	2.8		
Israel	5.6	Brazil	1.7		
United Kingdom	2.7	Other	10.8		
Spain	0.0	Argentina	10.8		

Historical Performance (Calendar Year %) <sup>3</sup>							
Year	LU2041852554	MSCI ACWI Index (EUR)	MSCI ACWI Growth Index (EUR)				
2020	64.26	4.60	18.83				
2021	6.56	27.54	25.99				
2022	-50.38	-13.01	-23.93				
2023	35.82	18.06	28.71				

Performance		Total Return (%)			Annualized Returns (%)				Cumulative Returns (%)	
	2nd Q 2024	1st Q 2024	4th Q 2023	YTD	1 Year	3 Years	5 Years	10 Years	Since Inception 10/1/2020	Since Inception 10/1/2020
Baron Global Advantage Equity—E/EUR	3.27	5.97	13.35	9.43	22.79	-11.24	-	-	5.87	29.09
MSCI ACWI Index (EUR)	3.66	10.67	6.42	14.72	21.52	9.05	-	-	10.64	57.17
MSCI ACWI Growth Index (EUR)	7.02	12.00	8.06	19.87	26.94	9.12	-	-	13.43	75.72

The performance data quoted represents past performance. Past performance is no guarantee of future results. Current performance may be lower or higher than the performance data quoted. The Adviser waives and/or reimburses certain Fund expenses, without which performance would have been lower. Returns could be reduced, or losses incurred, due to currency fluctuations.

Investors should consider the investment objectives, risks, charges, and expenses of the Fund carefully before investing. The prospectus and Key Investor Information Document contain this and other information about the Fund. Please read them carefully before investing.

BY SUB-INDUSTRIES <sup>1</sup>			BY HOLDINGS		·
Top Contributors	Average Weight(%)	Contribution(%)	Top Contributors	Average Weight(%)	Contribution(%)
Semiconductors	11.77	3.46	NVIDIA Corporation	10.17	3.73
Broadline Retail	22.44	2.39	CrowdStrike Holdings, Inc.	4.68	0.98
Automobile Manufacturers	3.96	0.64	Coupang, Inc.	6.02	0.97
Air Freight & Logistics	2.87	0.41	MercadoLibre, Inc.	8.95	0.85
Human Resource & Employment Services	2.29	0.30	Amazon.com, Inc.	7.48	0.57
Top Detractors	Average Weight(%)	Contribution(%)	Top Detractors	Average Weight(%)	Contribution(%)
Transaction & Payment Processing Services	3.98	-1.34	Shopify Inc.	6.58	-1.14
IT Consulting & Other Services	4.50	-1.11	Endava plc	2.62	-0.83
Internet Services & Infrastructure	9.76	-0.58	Cloudflare, Inc.	4.63	-0.80
Application Software	1.25	-0.36	Snowflake Inc.	4.05	-0.73
Systems Software	19.19	-0.34	Adven N.V.	1.84	-0.71

<sup>1 -</sup> The Global Industry Classification Standard ("GICS") was developed by and is the exclusive property and a service mark of MSCI Inc. ("MSCI") and S&P Global Market Intelligence ("S&P") and is licensed for use by BAMCO, Inc. and Baron Capital Management, Inc. (each an "Adviser" and collectively "Baron Capital" or the "Firm"). Neither MSCI, S&P, nor any other party involved in making or compiling the GICS or any GICS classification makes any express or implied warranties or representations with respect to such standard or classification (or the results to be obtained by the use thereof), and all such parties hereby expressly disclaim all warranties of originality, accuracy, completeness, merchantability and fitness for a particular purpose with respect to any of such standard classification. Without limiting any of the foregoing, in no event shall MSCI, S&P, any of their affiliates or any third party involved in making or compiling the GICS or any GICS classifications have any liability for any direct, indirect, special, punitive, consequential or any other damages (including lost profits) even if notified of the possibility of such damages. All GICS structure changes that have occurred since 2016 have been applied retroactively in historical holdings-based analyses, including performance attribution. The Adviser may have reclassified certain securities in or out of a sub-industry within a sector. Such reclassifications are not supported by S&P or MSCI.

- 2 Source: FactSet PA and Baron Capital.
- 3 Performance information for 2020 is from its inception at 10/1/2020 to 31/12/2020.

For further information about the Fund or Baron's range of SICAVs, please call our Client Relations Team on +44(0)20 3941 5961, visit our website at BaronCapitalGroup.com, or email smillar@baroncapitalgroup.com.

#### FOR FINANCAL PROFESSIONAL USE ONLY. NOT FOR USE WITH THE PUBLIC

### BARON GLOBAL ADVANTAGE EQUITY—EUR

30 June 2024

The Fund may not achieve its objectives. Portfolio holdings may change over time.

Definitions (provided by BAMCO, Inc.): The MSCI ACWI indexes cited are free float-adjusted market capitalization weighted indexes. The MSCI ACWI Index Net (EUR) is designed to measure the equity market performance of large and midcap securities across 23 Developed Markets (DM) and 24 Emerging Markets (EM) countries. The MSCI ACWI Growth Index Net (EUR) is designed to measure the equity market performance of large and mid cap securities exhibiting overall growth style characteristics across 23 Developed Markets (DM) countries and 24 Emerging Markets (EM) countries. MSCI is the source and owner of the trademarks, service marks and copyrights related to the MSCI Indexes. The indexes and the Fund include reinvestment of dividends, net of withholding taxes, which positively impact the performance results. The indexes are unmanaged. Index performance is not Fund performance. Investors cannot invest directly in an index. This information does not constitute an offer to sell or a solicitation of any offer to buy securities by anyone in any jurisdiction where it would be unlawful under the laws of that jurisdiction to make such offer or solicitation. This information is only for the intended recipient and may not be distributed to any third party.

BAMCO, Inc. is an investment adviser registered with the U.S. Securities and Exchange Commission (SEC).

This is a marketing communication. This is not a contractually binding document. Please refer to the prospectus of the UCITS and to the KIID and do not base any final investment decision on this communication alone.

Baron Capital Management UK Limited is an appointed representative of Vittoria & Partners LLP (FRN 709710) which is authorised and regulated by the Financial Conduct Authority. The appointed representative status enables Baron Capital Management UK Limited to conduct arranging business in the UK. This material has been approved by Vittoria & Partners LLP for distribution to professional investors in the UK.

Baron Capital has partnered with FundRock Distribution S.A., who will distribute Baron's products and services in the EEA. FundRock Distribution S.A. is a public limited company incorporated under the laws of the Grand Duchy of Luxembourg, registered office at Airport Center Building, 5 Heinhaff, L-1736 Senningerberg, Luxembourg and registered with the Luxembourg trade and companies register under number B253257.

For any queries or questions coming from EU/EEA potential investors, please contact Arnaud Gérard, CFA, Managing Director FundRock Distribution at Arnaud. GERARD@Fundrock.com or call +352691992088

For information on Baron Capital or any queries or questions coming from non EU/EEA potential investors, please contact Stephen Millar, Head of EMEA Institutional Sales at smillar@BaronCapitalGroup.com or call +44(0)7769-958822.

You should note that a KIID is available, together with a prospectus with further detailed information on the Fund. For full risks and investor rights, please see fund prospectus and supplement in English and the KIIDs in one of the official languages of each member state in which the Fund is registered, which are available free of charge at BaronCapitalGroup.com.

The Prospectus as well as a summary of investor rights are available in English. These documents are available at baronfunds.com. Baron Capital may terminate the agreements made for the marketing of the fund pursuant to Article 93 of Directive 2009/65/EC